Jom Dixon.

INDUSTRIAL LANDSCAPE

r Collection by





Contents

- 5 Intro
- 6 Smoke
- 12 Coal
- 16 Iron
- 22 Wash
- 26 Blur
- 30 Tide
- 34 Brick
- 43 Collection overview
- 44 Colour palettes
- 45 Recolour options
- 49 All the details





The designer

Tom Dixon (OBE). Born in 1959. Self-taught British Designer. Founder of the design brand "Tom Dixon" and Design Research Studio that specialises in high-end concept interiors, large scale installations and architectural design. Museums across the globe have awarded and acquired some of his work, including MoMA, NYC and Centre Georges Pompidou, Paris. With a commitment to innovation and a mission to revive the British furniture industry, he is inspired by the nation's unique heritage to create extraordinary products for everyday use.

The Industrial Landscape collection

London is the departure point for the collection – and for Tom Dixon a whole world of inspiration. Perhaps not the prettiest, nor the most glamorous, but certainly one of the most characterful cities in the world.

Gritty backdrops of railways, tunnels, of factories, workshops and warehouses. Materials so prevalent that they make a huge impact. Imperfect surfaces and materials make up the crumbling industrial landscape while the massive tidal River Thames splits the city in two, and new reflective glass towers begin to dominate the skyline.


There is a kind of beautiful pattern of time on a grimy city that has lived a few lives. As materials break, they are repaired creating a new pattern that has its own aesthetic; deconstructed bricks, patinated metal and the grey muddy water of the Thames. A series of patterns and textures that come straight from the building or the erosion process.


The Industrial Landscape collection reinterprets the rough, raw everyday surfaces of the city that are so familiar to Tom Dixon. Each of the seven designs is available as tiles, planks and broadloom and can be recoloured to meet your requirements.



The coal-powered city with its rich industrial history, production and manufacture










No recolour possible

 RF52752289 SMOKE
 K5275


 w: 390.1 cm x l: 585.1 cm
 K5275









Floorscape inspiration















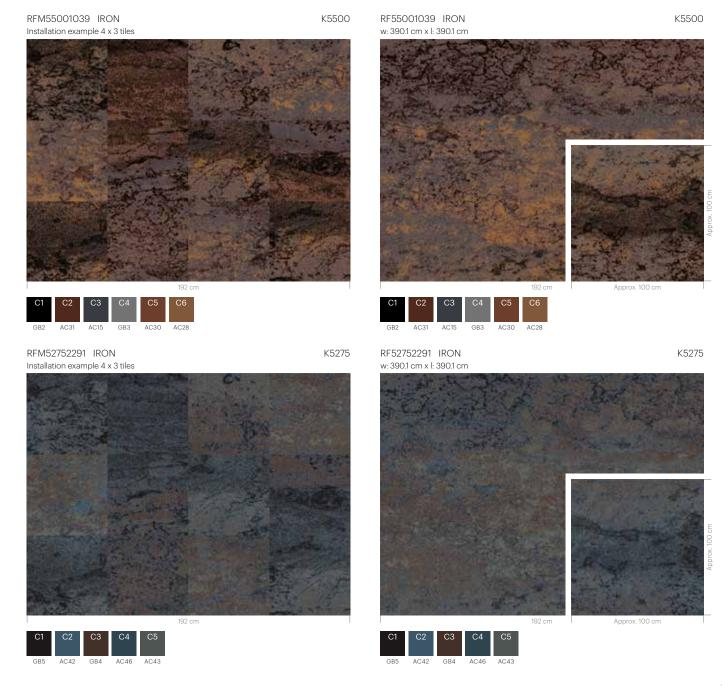
The gradual disintegration of the oxidised metal surface that generates a random hued patination.













The constant evolution and regeneration of people, places and ideas from a city in flux.



RFM52952273 WASH
Installation example 8 x 3 tiles



C1 C2 C3 C4 C5

RFM52952275 WASH K5295



C1 C2 C3 C4 C5

GB3 AC19 GB6 GB5 GB4



C1 C2 C3 C4 C5



C1 C2 C3 C4 C5

GB3 AC19 GB6 GB5 GB4












The marks exposed from the motion, sediment and flow of the historic and tidal River Thames.











Handmade and glazed bricks are the symbol and defining material of the London cityscape.








RFM55001041 BRICK II
Installation example 8 x 3 tiles

K5500



C1 C2 C3 C4 C5 C6 C7

AC21 GB3 AC35 AC20 AC19 GB12 GB4

RFM52752292 BRICK II
Installation example 8 x 3 tiles

K5275



C1 C2 C3 C4 C5

GB12 AC35 AC34 AC29 AC28

RF55001041 BRICK II
w: 390.1 cm x I: 48.8 cm



AC21 GB3 AC35 AC20 AC19 GB12 GB4


RF52752292 BRICK II
w: 390.1 cm x I: 48.8 cm



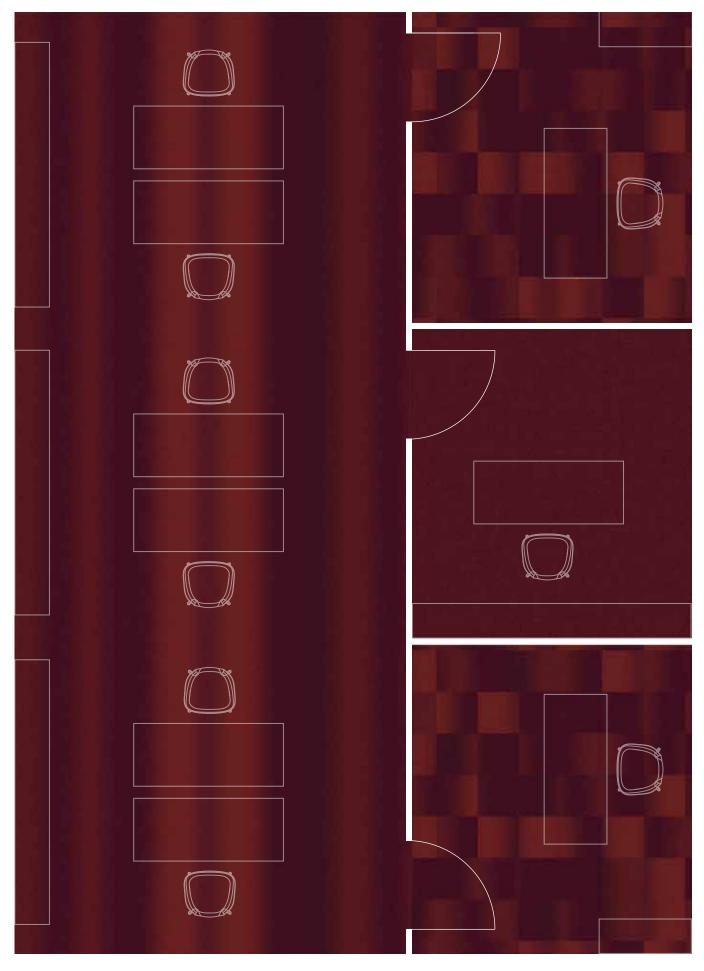
C1 C2 C3 C4 C5

GB12 AC35 AC34 AC29 AC28

K5275



Floorscape inspiration





Collection overview

smoke

PURPLE



RFM & RF52752289 Page 8-9

GREY



RFM & RF52952270 Page 10

BLUE



RFM & RF52952271 Page 10

coal

GREY



RFM & RF55001043 Page 15

BLACK

RFM & RF55001037 Page 15

iron

BEIGE



RFM & RF55001038 Page 20

BLACK



RFM & RF55001040 Page 20

BROWN



RFM & RF55001039 Page 21

BLUE



RFM & RF52752291 Page 21

wash

GREY



RFM & RF52952273 Page 24-25

BLUE



RFM & RF52952275 Page 24-25

blur II

LUSTRE



RFM & RF55001042 Page 29

OILY



RFM & RF52752290

tide

GREY



RFM & RF52952278 Page 33



RFM & RF52952279 Page 33

brick II

YELLOW



RFM & RF55001041 Page 38-39

RUST



RFM & RF52752292 Page 38-39

Standard colour palettes

All designs are developed in one of four standard colour palettes as listed below. Each palette has 12 solid base colours (GB1-12) including a large number of accent colours (AC).

K5500 BASE COLOUR PALETTE

K5500 ACCENT COLOURS for use in areas of max. 50 x 50 cm

AC13	AC14	AC15	AC16	AC17	AC48	AC49	AC50	AC51	AC52
AC18	AC19	AC20	AC21	AC22	AC53	AC54	AC55	AC56	AC57
AC23	AC24	AC25	AC26	AC27	AC58	AC59	AC60	AC61	AC62
AC28	AC29	AC30	AC31	AC32	AC63	AC64	AC65	AC66	AC67
AC33	AC34	AC35	AC36	AC37	AC68	AC69	AC70	AC71	AC72
AC38	AC39	AC40	AC41	AC42	AC73	AC74	AC75	AC76	AC77
AC43	AC44	AC45	AC46	AC47					

K5220 BASE COLOUR PALETTE

GB1	GB2	GB3	GB4		
A20041	A20042	A20043	K20044		
GB5	GB6	GB7	GB8		
K20045	K20046	K20047	K20048		
GB9	GB10	GB11	GB12		
K20049	K20050	K20051	K20012		

$K5220\,$ ACCENT COLOURS for use in areas of max. 50 x 50 cm

	AC43	AC44	AC45	AC46	AC47	AC63	AC64	AC65	AC66	AC67
	AC48	AC49	AC50	AC51	AC52	AC68	AC69	AC70	AC71	AC72
Ī	AC53	AC54	AC55	AC56	AC57	AC73	AC74	AC75	AC76	AC77
	AC58	AC59	AC60	AC61	AC62					

K5275 BASE COLOUR PALETTE



K5275 ACCENT COLOURS for use in areas of max. 50 x 50 cm

AC13	AC14	AC15	AC16		AC33	AC34	AC35	AC36	AC37
AC18	AC19	AC20	AC21		AC38	AC39	AC40	AC41	AC42
AC23	AC24	AC25	AC26	AC27	AC43	AC44	AC45	AC46	AC47
AC28	AC29	AC30	AC31	AC32					

K5295 BASE COLOUR PALETTE



K5295 ACCENT COLOURS for use in areas of max. 50 x 50 cm

AC13	AC14	AC15	AC16	AC17	AC33	AC34	AC35	AC36	AC37
AC18	AC19	AC20	AC21	AC22	AC38	AC39	AC40	AC41	AC42
AC23	AC24	AC25	AC26	AC27	AC43	AC44	AC45	AC46	AC47
AC28	AC29	AC30	AC31	AC32					

Recolour steps

SELECT DESIGN


RF52952278



CHANGE COLOUR OF BACKGROUND

Choose between GB1-12 and in areas of max. 50 x 50 cm also choose accent colours

EF16102-100






CHANGE PATTERN COLOUR

Choose between GB1-12 and accent colours from the same colour palette as used for background

EF16102-101













All the details

Technical specifications

The Industrial Landscape collection features seven design themes. Each of them is available as carpet tiles and planks as well as broadloom creating different expressions within the same design theme. Tiles, planks and broadloom can be mixed together or combined with other Ege Carpets collections to get a truly unique flooring solution for not only one room but also for projects with several spaces.

- 7 designs
- Recolour options (see page 45)
- 9 standard broadloom qualities (see specifications at egecarpets.com)
- No minimum order requirements for broadloom
- 6 standard qualities for 48x48 cm, 96x96 cm tiles and 24x96 cm planks (see specifications at egecarpets.com)
- Minimum order from 40 m² for tiles and planks
- Undisputed performance standard EN 1307
- Performance classification to fit any need; extra heavy use
- 24-hour sample service
- Dispatch within 2 weeks from receipt of order for broadloom and 48x48 cm tiles
- Dispatch within 3 weeks for 96x96 cm tiles and 24x96 cm planks

The green choice

All carpet tiles and planks from the Industrial Landscape collection have the patented Ecotrust felt backing. This is an innovative production technique turning used water bottles into a soft, yet strong and highly durable PET felt that also holds great acoustic performance. The Ecotrust backing is Cradle to Cradle Certified $^{\rm IM}$ signifying that it is one of the most environmentally friendly tile backings on the market.

Combined with the Highline 1100, Loop or Carré face quality made of regenerated and regenerable ECONYL® yarns, the product is a 100% green choice. ECONYL® yarns are produced from mainly used fishing nets that are reborn as strong, hardwearing yarns for textile flooring.







BY APPOINTMENT TO THE ROYAL DANISH COURT ege carpets a/s



Tom Dixon · Helene Bangsbo Andersen, Creative Director Tom Dixon · Micaela Silva, Senior Designer Tom Dixon · Karen Nybo, Designer Ege Carpets · Susanne Lykke, Visual Communication Manager Ege Carpets · Mikkel Mortensen, Photographer Yellows · Lene Ronfeldt, Interior Stylist





